REMOTE ICC

PRODUCT DESCRIPTION AND APPLICATION

With the Remote ICC you can operate and check the actual status of the Mass Combi remotely. A remote connection cable (6m) is included with the delivery.

SAFETY REGULATIONS AND MEASURES

- Install the Remote ICC according to the stated instructions.
- · Only allow changes in your electrical system to be carried out by qualified electricians.
- Connections and safety features must be executed according to the locally applicable regulations.
- Do not work on the Mass Combi and/or the electrical installation if it is still connected to the external AC or DC.

INSTALLATION

(see also the user's manual of the Mass Combi)

- 1. Switch off the Mass Combi and disconnect the external AC power. Then remove the DC fuses.
- 2. Make a cut out using the outline drawings of Figure 1.
- 3. Open the connection compartment of the Mass Combi. Refer to the user's manual of the Mass Combi.
- 4. Connect the communication cable between the REMOTE connection of the Mass Combi and the Remote ICC (Figure 2).
- 5. Close the connection compartment of the Mass Combi.

GUARANTEE TERMS

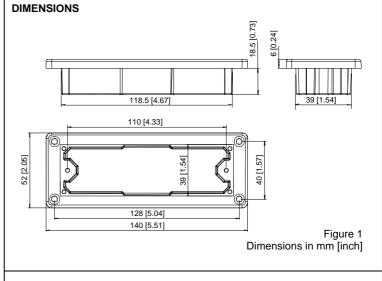
Mastervolt guarantees that the Remote ICC has been built according to the legally applicable standards and stipulations. If you fail to act in accordance with the regulations, instructions and stipulations of this user's manual, damage can occur and/or the unit will not fulfill the specifications. This may mean that the guarantee will become null and void.

The standard period is 2 years.

LIABILITY

Mastervolt cannot be held liable for:

- · Consequential damage resulting from the use of the Remote ICC. Possible errors in the included manual and the consequences of • these
- Use that is inconsistent with the purpose of the product. •



CONNECTION

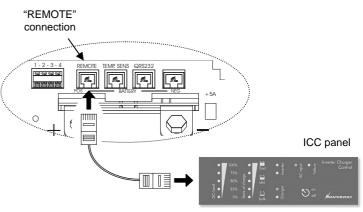
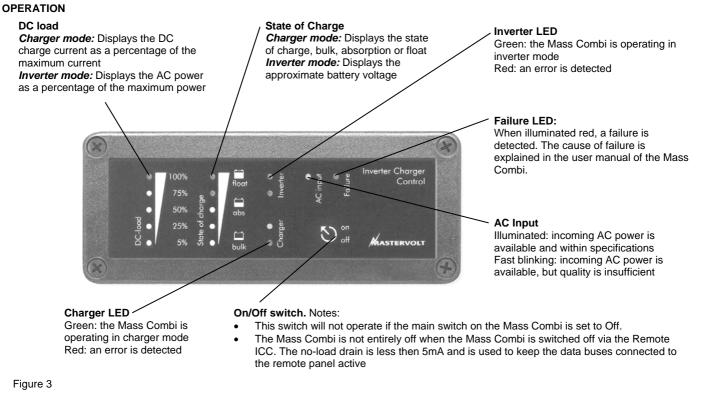


Figure 2



#