
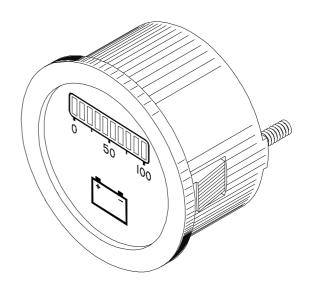
ELEKTROSISTEM s.r.l. Bollettino informativo 56A



# CBLM CBLMR

## MICROPROCESSOR BATTERY CHARGE INDICATORS



The microprocessor aided battery charge indicators series CBLM and CBLMR use a flexible algorithm to control discharging and can be used for all applications with a lead acid battery. CBLM is a standard model whereas CBLMR is equipped with a relay for lift lockout.

The indicators are extremely precise in controlling discharge level and are therefore able to extend battery life.

#### **OPERATION**

Supply terminals must be connected between the battery negative wire and the positive wire coming from the key switch. The indicator does not operate properly when directly connected to the battery, it should be series connected with

the key switch. When switched on the indicator measures battery voltage to check whether a charging process has occurred.

Battery charge indication can be reset only when battery voltage is at least 2.08 V/cell (battery charged). The length of the light bar decreases proportionally according to battery discharging. In the "R" model when 5% of charge level is reached the last LED begins flashing to signal the lockout until discharging is total, then the last two LEDs of the light bar flash alternatively and the lockout relay is excited.

It is important to bear in mind that a complete discharge of a lead acid battery causes damages that can limit battery life and capacity. In order to protect the battery this indicator blocks the operation preventing deep discharge.

#### TECHNICAL FEATURES

- Microprocessor aided indicator.
- Ten light bars for battery charge indication, each signalling 10% of charge level.
- Lockout controlled by a change-over relay (only for "R" model).
- Control of permanent memory on EEPROM, no buffer battery for storing.
- Protection against battery polarity inversion.
- Standardized case, 52 mm diameter.

#### TECHNICAL SPECIFICATIONS

Running voltage	. 12-24-36-48-60-72-80-96V
Reset voltage	
Max. current absorbed	
Max. running temperature	20°C +40°C
Max. relative humidity	

Specifications subject to change without notice

ELEKTROSISTEM s.r.l. Bollettino informativo 56A

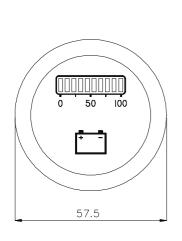


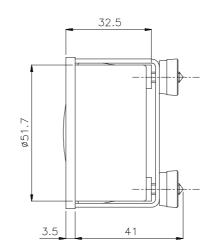
#### - MODELS -

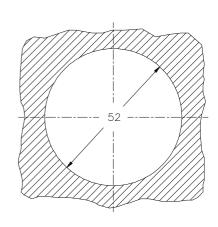
MODEL	12V	24V	36V	48V	60V	72V	80V	96V
CBLM	•	•	•	•	•	•	•	•
CBLMR *	•	•	•	•	•	•	•	•

<sup>\*</sup> Lockout relay max. 1A at 24V.

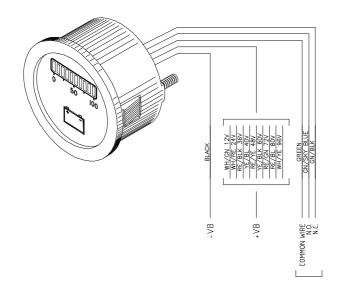
#### **DIMENSIONS** -







### WIRING DIAGRAM



BATTERY NEGATIVE

RELAY MAX 1A

**N.B.** The data on lockout relay are referred to discharged battery.